

Catalog: 1654001 Issue Date: 06.2011

Single Phase Power Line Filter for Frequency Converters

FC Series



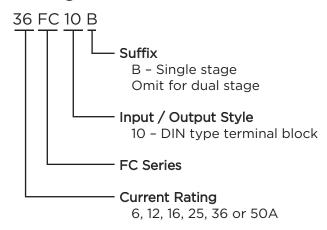
UL Recognized



FC Series

- Designed for frequency inverters and variable speed motor drives
- Suitable for electronically noisy environments
- Protects programmable logic controllers from RF noise on the AC power line
- Side flanges for easy mounting
- Touch safe terminals provide easy connections and prevent inadvertent contact for safety in the most demanding applications

Ordering Information



Available Part Numbers

6FC10	
12FC10	12FC10B
16FC10	16FC10B
25FC10	25FC10B
36FC10	36FC10B
50FC10	50FC10B

Specifications

Maximum leakage current each Line to Ground:

	<u>B suffix</u>	<u>no suffix</u>
@ 120 VAC 60 Hz:	3.9 mA	3.8 mA
@250 VAC 50 Hz:	7.0 mA	6.7 mA

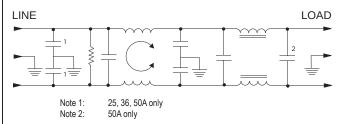
Line to Line:	2250 VDC 1450 VDC
Rated Voltage (max):	250 VAC
Operating Frequency:	50/60 Hz
Rated Current:	6 to 50A

Operating Ambient Temperature Range

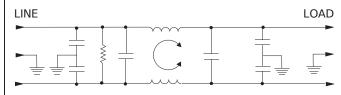
-10°C to +40°C (at rated current l_r): In an ambient temperature (T_a) higher than +40°C the maximum operating current (I_o) is calculated as follows: $I_o = I_r \sqrt{(85-T_a)/45}$

Electrical Schematics

FC10



FC10B



te.com/help

corcom.com

Catalog: 1654001

Issue Date: 06.2011

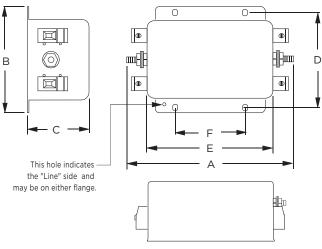


Single Phase Filter for Frequency Converters (continued)

FC Series

Case Styles

FC10 / FC10B (6, 12, 16A)



Typical Dimensions:

Line/Load Terminals (4): Ground Terminals (2): Mounting Holes (4):

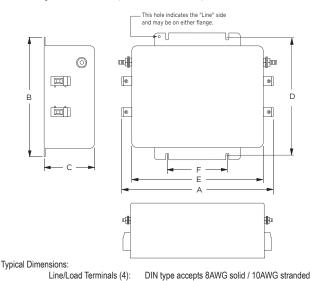
Ground Terminals (2):

Mounting Slots (4):

DIN type accepts 10AWG solid / 12AWG stranded 8-32 screw terminals

.203 x .156 [5.16 x 3.96]

FC10 / FC10B (25, 36, 50A)



8-32 screw terminals

.260 [6.6] wide

Case Dimensions

Part No.	Α	В	С	D	Ε	F		
Part No.	(max)	(max)	(max)	± .020 ± .510	(max)	± .010 ± .254		
6FC10	4.60	3.10	1.78	2.677	3.70	2.0		
6FC10	116.8	78.7	45.21	67.8	94.0	50.8		
12FC10/10B	5.47	3.96	2.18	3.50	4.53	2.0		
16FC10/10B	139.0	100.6	55.4	88.9	114.8	5.08		
25, 36, 50	6.90	5.48	2.55	4.90	5.94	2.756		
FC10/10B	175.3	139.2	64.77	124.5	150.9	70.0		



Catalog: 1654001 Issue Date: 06.2011

Single Phase Filter for Frequency Converters (continued)

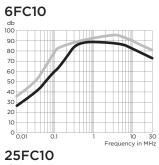
FC Series

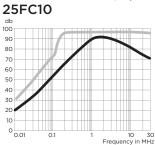
Performance Data

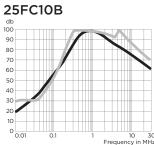
Typical Insertion Loss

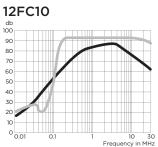
Measured in closed 50 Ohm system

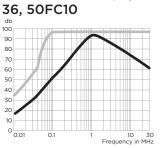
Common Mode / Asymmetrical (L-G)
Differential Mode / Symmetrical (L-L)

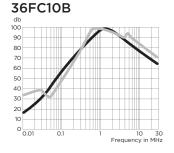


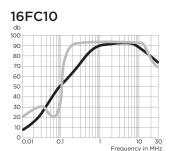


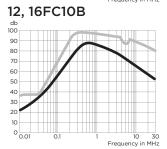


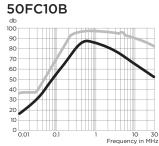












Minimum Insertion Loss

Common Mode / Asymmetrical (Line to Ground)

Differential Mode	/ Symmetrica	al (Line to Line)
-------------------	--------------	-------------------

Frequency - MHz								Frequency – MHz													
Part No	oc	01	.03	.05	.1	.5	1	5	10	30		Part No.	.01	.03	.05	.1	.5	1	5	10	30
6FC10		9	19	26	37	65	65	50	40	35	_	6FC10	10	10	35	60	75	75	60	50	45
12FC10)	5	17	25	37	65	65	65	60	35		12FC10	14	14	30	51	75	75	75	70	45
16FC10)	4	15	22	36	65	65	70	70	35		16FC10	14	14	29	55	75	75	75	70	45
25FC10)	2	14	22	36	75	75	70	70	48		25FC10	14	14	17	42	75	75	70	70	50
36, 50FC	10	-	6	14	27	68	75	70	70	50		36, 50FC10	14	14	17	42	75	75	70	70	50
12, 16FC1	10B 1	16	28	37	50	81	76	63	55	38		12, 16FC10B	30	32	46	64	91	86	77	78	65
25FC10	B 1	14	25	36	49	91	88	71	64	46		25FC10B	24	24	31	46	92	87	86	75	55
36FC10	B 1	11	25	37	50	81	87	73	66	49		36FC10B	27	33	27	41	89	88	82	74	55
50FC10	В 1	11	24	36	49	81	75	62	54	37	•	50FC10B	30	32	48	64	91	87	82	79	67